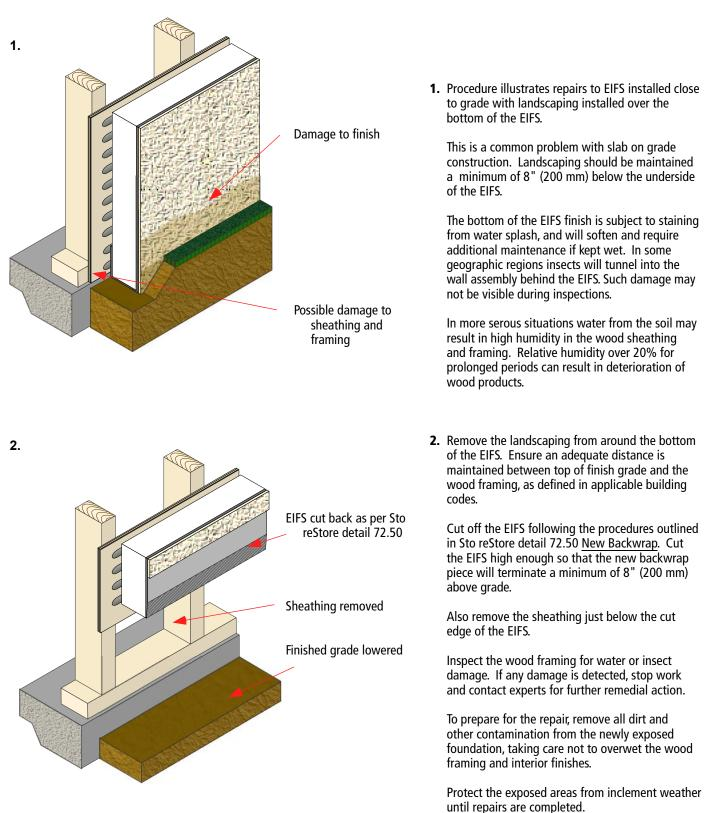


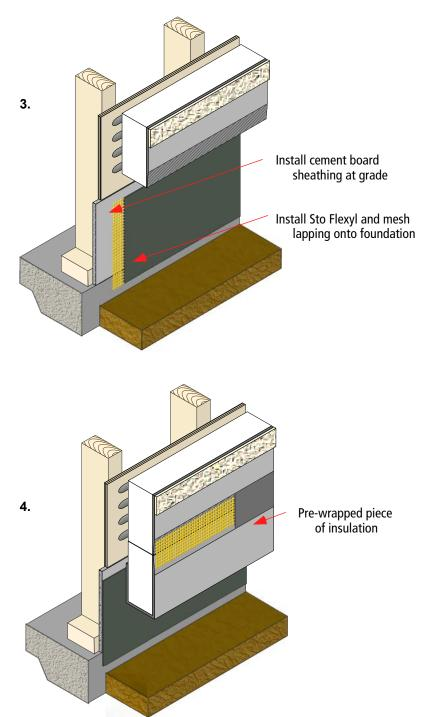
Detail No.: 74.10

Date: December 2011

Sto reStore Cut back and repair at grade





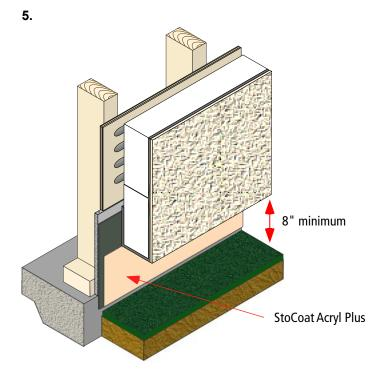


3. Install cement board to replace the sheathing removed. As the replacement EIFS will terminate higher above grade the previous installation, a band of sheathing will be left exposed. The cement board will be more durable than wood sheathing.

Coat the cement board sheathing with both Sto Flexyl and mesh, overlapping onto the cleaned foundation. The new Flexyl-reinforced coating will protect the cement board and foundation interface from water penetration and prevent air leaks under the sill plate.

Allow the Flexyl to cure for a minimum 24 hours before proceeding with Step 4.

- Note: If EIFS being replaced has a fluid-applied water-resistive barrier, then repair and add the barrier so that it overlaps the Flexyl. Incorporate a flashing to direct water draining from behind the system away from the wall.
- **4.** Install the pre-wrapped piece of insulation as outlined in Sto reStore Detail 72.50. Allow time for base coat to cure before installing matching finish.



 When the EIFS repairs are completed, the foundation may be coated with StoCoat Acryl Plus to provide a color match or accented finish over the Flexyl waterproofing.

Maintain the finished grade a minimum of 8" (200 mm) below the underside of the newly repaired EIFS.

Sto Corp.

Attention

Sto products are intended for use by qualified professional contractors, not consumers, as a component of a larger construction assembly as specified by a qualified design professional, general contractor or builder. They should be installed in accordance with those specifications and Sto's instructions. Sto Corp. disclaims all, and assumes no, liability for on-site inspections, for its products applied improperly, or by unqualified persons or entities, or as part of an improperly designed or constructed building, for the nonperformance of adjacent building components or assemblies, or for other constructed larger assembly or building may result in serious damage to Sto products, and to the structure of the building or its components. STO CORP. DISCLAIMS ALL WARRANTIES EXPRESS OR IMPLIED EXCEPT FOR EXPLICIT LIMITED WRITTEN WARRANTIES ISSUED TO AND ACCEPTED BY BUILDING OWNERS IN ACCORDANCE WITH STO'S WARRANTY PROGRAMS WHICH ARE SUBJECT TO CHANGE FROM TIME TO TIME. For the fullest, most current information on proper application, clean-up, mixing and other specifications and warranties, cautions and disclaimers, please refer to the Sto Corp. website, www.stocorp.com.